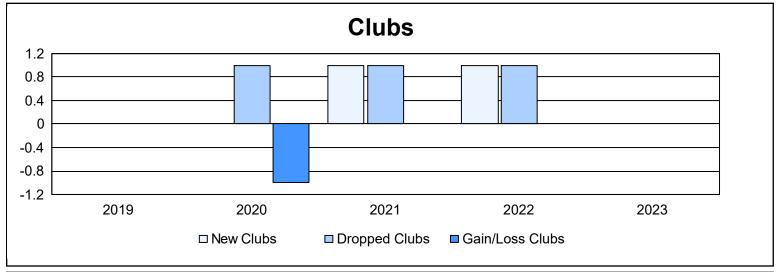
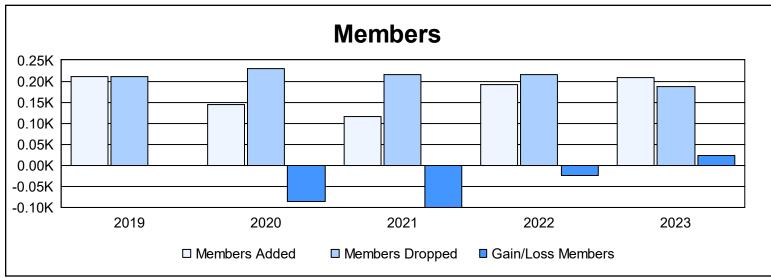
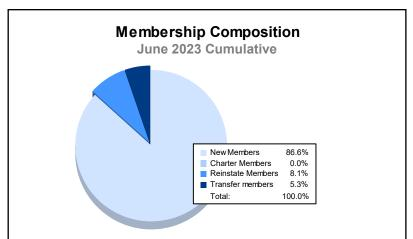
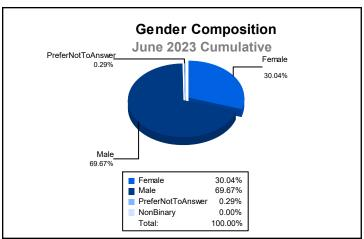
District 5M 7 As of June 2023 Cumulative

Year	New Clubs	Dropped Clubs	Gain/ Loss Clubs	New Members	Charter Members	Reinstate Members	Transfer Members	Total Member Added	Total Members Dropped	Gain/ Loss Members
2018-2019	0	0	0	186	3	5	17	211	211	0
2019-2020	0	1	-1	121	0	8	15	144	230	-86
2020-2021	1	1	0	81	17	14	3	115	215	-100
2021-2022	1	1	0	143	25	14	9	191	216	-25
2022-2023	0	0	0	181	0	17	11	209	186	23
Average	0	1	0	142	9	12	11	174	212	-38









MBR0065 Page 2 of 2 5/10/2024 0:26:42PM